

<u>Deluxe Angle Stop</u>

Delxue Angle Stop With Flange and Decorative Handle

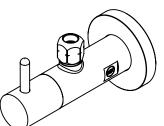
Features

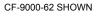
- Quarter turn ceramic disc cartridge
- Use with 1/2" NPT nipple
- 1/2" FIP inlet
- 3/8" OD compression outlet
- Replace "XX" with desired handle series
- All brass construction
- Over 28 finishes including 13 PVD finishes

Codes/Standards Applicable

Product meets or exceeds the following:

- ASME A112.18.1/CSA B125.1
- ADA compliant (with lever handles)





CF-9000-XX SHOWN where "XX" represents handle options

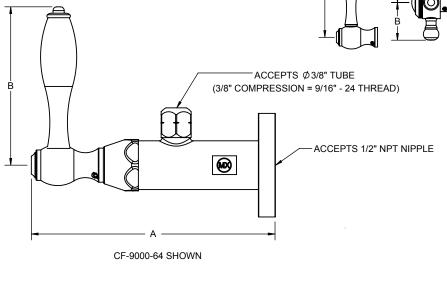
XX = DENOTES HANDLE STYLE

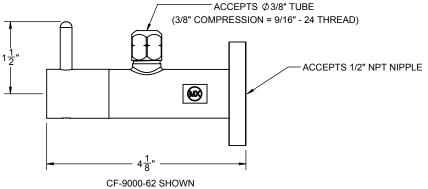
CF-9000-XX

CF-9000-62

CE 9001 XX 77		
CF-9001-XX-ZZ HANDLE A B		
30K	5 1/16"	3 1/8"
30XF	4 9/16"	1 1/2"
30XK	4 9/16"	1 1/2"
30F	5 1/16"	3 1/8
33 34	5 1/16"	3 1/8"
34	5 1/16"	1 1/8"
35	4 13/16"	3 1/2"
36	4 13/16"	3 1/8"
42	5 1/16"	3 1/8"
44	4 13/16"	2 15/16"
45	4 9/16"	3"
45X	4 1/2"	1 3/8"
46	5 1/16"	3 7/8"
47	5 15/16" 4 5/8"	1 3/8" 3 1/8"
48	4 5/8"	3 1/8"
48X	4 5/8"	1 1/2"
55	5 1/16"	3 5/16"
59	5 3/8"	3"
60	4 3/4"	1 5/16"
62*	4 1/8"	1 1/2"
63	5"	1 3/8"
64	5 1/16"	3 5/16"
65	4 3/4"	1 3/8"
66	4 7/8"	2 1/4"
67	5 1/16"	1 3/8"
68	4 13/16"	3 5/16"
69	4 13/16"	3 1/2"
70	4 3/8"	2 3/4"
71	5 1/4"	1 7/8"
72	5 1/4"	1 7/8" 1 1/4
74	5 1/16"	3"
77	4 3/16"	2 3/4"
77R	4 15/16"	1"
E3	4 1/2"	2 3/4"
E4	4 9/16"	2 3/4"
<u> </u>	10,10	20,1

* = The 62 series is the only handle that does not use the bonnet.





SUPPLY LINE STUB-OUT MIN : 3/16" MAX: 9/16"

SPECIFICATIONS SUBJECT TO CHANGE WITHOUT NOTICE

ALL DIMENSIONS SHOWN TO NEAREST 1/16"

