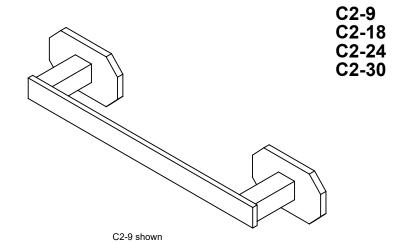
Towel Bar

Features

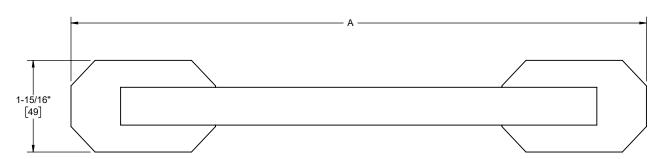
- · Available in 28 finishes including 13 PVD finishes
- All brass construction
- All mounting hardware included

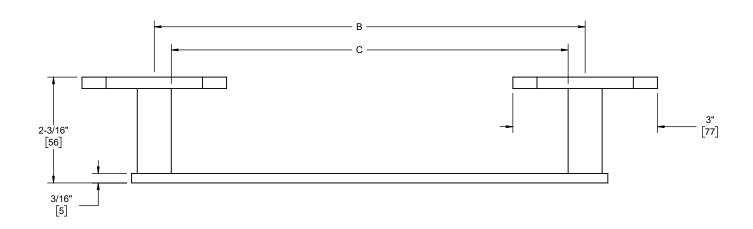


Codes/Standards

Product meets or exceeds the following:

None applicable





SKU	A	В	С
C2-9	12"	9"	8-1/4"
	[305]	[228]	[210]
C2-18	21-1/16"	18-1/16"	17-5/16"
	[535]	[458]	[440]
C2-24	27"	24"	23-5/16"
	[687]	[610]	[592]
C2-30	33"	30"	29-5/16"
	[839]	[762]	[744]

Specifications subject to change without notice

N	(AV) 0 1 1/0" whilling head cores.		
(4X) 8 - 1-1/2" phillips head screw			
	> (4)()		
<u> </u>	(4X) anchor, toggle, 3/8"-1/2" wall		

Dimensions are inches, rounded to 1/16" [Dimensions in brackets are mm, rounded to 1mm]