



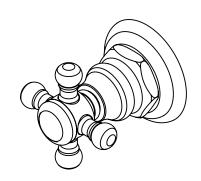
TO-60-W

WALL OR DECK HANDLE TRIM ONLY

Features

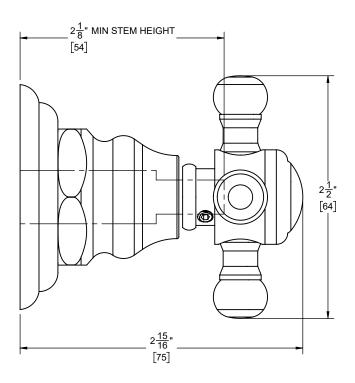
- Available in 28 finishes including 13 PVD finishes
- All brass construction

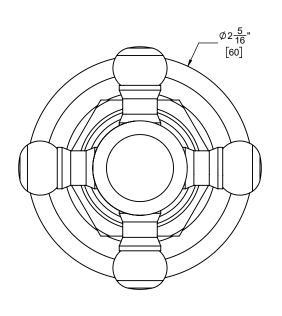
- Base diameter 2-5/16"
 Use for wall stop, wall diverter or deck diverter
 Rough valve (50-W-R, 75-W-R, WDV-R, DDV-R) sold sepărately



Codes/Standards Applicable

Product meets or exceeds the following:
• ASME A112.18.1/CSA B125.1





THROUGH-HOLE SPECIFICATIONS

MIN RECOMMENDED <u>MAX</u> Ø1" [25] Ø1-3/8" [35] Ø1-1/2" [38]

DIMENSIONS SHOWN TO NEAREST 1/16" [DIMENSIONS SHOWN TO NEAREST 1mm]