

<u>San Clemente</u>™

WALL OR DECK HANDLE TRIM ONLY

TO-68-W

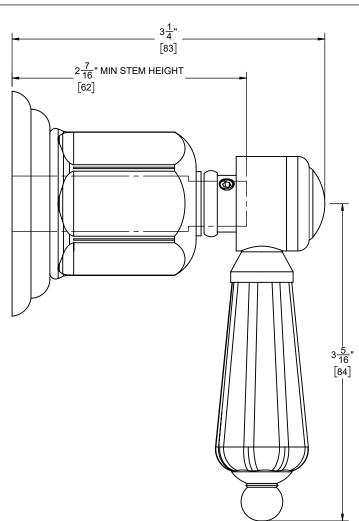
Features


- Available in 28 finishes including 13 PVD finishes
- All brass construction

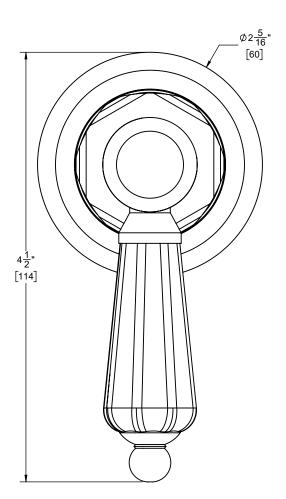
- Base diameter 2-5/16" Use for wall stop, wall diverter or deck diverter Rough valve (50-W-R, 75-W-R, WDV-R, DDV-R) sold separately

Codes/Standards Applicable

- Product meets or exceeds the following:
- ASME A112.18.1/CSA B125.1
- ADA compliant







THROUGH-HOLE SPECIFICATIONS

MIN RECOMMENDED MAX Ø1" [25] Ø1-3/8" [35] Ø1-1/2" [38]

DIMENSIONS SHOWN TO NEAREST 1/16" [DIMENSIONS SHOWN TO NEAREST 1mm]

SPECIFICATIONS SUBJECT TO CHANGE WITHOUT NOTICE