

<u>Cardiff</u>™

Single Handle Lavatory Wall Faucet Trim Only

Features

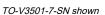
- Available in 28 finishes including 13 PVD finishes
- All brass construction
- Single handle allows for volume & temperature control at any position
- 1.2gpm (4.5 L/min) max flow rate
- Rough valve (SHV-R) sold separately

Codes/Standards Applicable

Product meets or exceeds the following:

- ASME A112.18.1/CSA B125.1
- NSF 61, NSF 372, CEC & DOE
- EPA WaterSense
- Commonwealth of MA
- ADA compliant



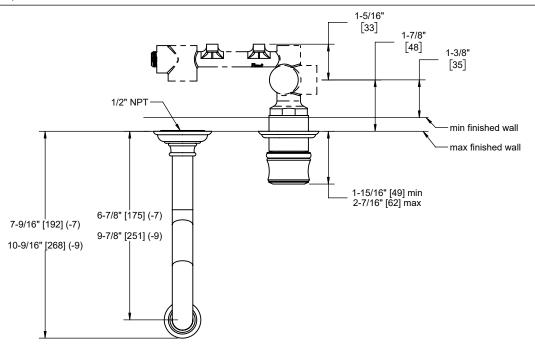


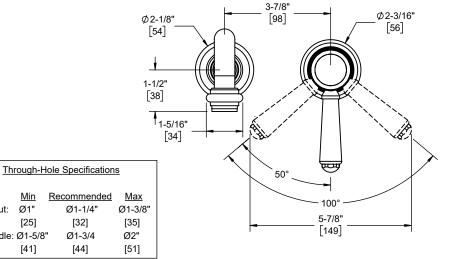


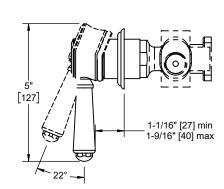
TO-V3501-7

TO-V3501-9









Dimensions are inches, rounded to 1/16" [Dimensions in brackets are mm, rounded to 1mm]

[44] Specifications subject to change without notice

Recommended

Ø1-1/4"

[32]

Ø1-3/4

<u>Min</u>

[25]

[41]

Handle: Ø1-5/8'

Ø1"

Spout: