

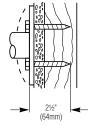
Concealed Mounting Kits

Order one mounting kit per grab bar flange.

Stud walls with wood supports

899-010

MATERIAL INCLUDED 2 - 1/4 x 21/2" PLATED STEEL HEX HEAD LAG BOLTS

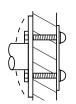


Partition walls 899-011

MATERIAL INCLUDED A) 2 - 1/4-20 x 11/2" PLATED STEEL HEX HEAD MACHINE SCREWS



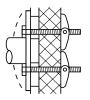




Panel walls **899-012**

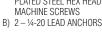
MATERIAL INCLUDED A) 2 - 1/4-20 x 3" PLATED STEEL HEX HEAD MACHINE **SCREWS**

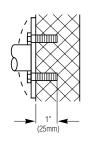




Masonry walls **899-013**

MATERIAL INCLUDED A) 2 – 1/4-20 x 1" PLATED STEEL HEX HEAD MACHINE SCREWS





Metal Stud Wall Mounting Kits

- C

R D

899-014

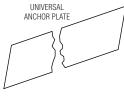
(CONCEALED OR EXPOSED) MATERIAL REQUIRED

- A) IN-WALL ANCHOR PLATE 899-015 (NOT INCLUDED). SPECIFY AND ORDER SEPARATELY - SEE ANCHOR PLATES IN NEXT COLUMN.
- #10 sheet metal screws (furnished by others)
- METAL STUD
- D) 2 1/4-20 x 11/4" FLAT HEAD machine SCREWS.*
- WALL DIMENSIONS (TO BE FURNISHED
- INCLUDED WITH MOUNTING KIT 899-014.

In-Wall Anchor Plates ¬ 899-015

x LENGTH (TO 96")

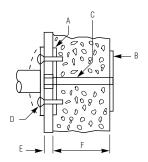
MATERIAL 4" x 1/4" COLD ROLLED STEEL -LENGTH AS SPECIFIED TO 96" NOTE: SEPARATELY ORDER 899-014 MOUNTING KITS AS REQUIRED.



INSTALLATION:

FASTEN TO STUDS BEFORE WALL APPLIED. RECESS AS REQUIRED FOR FLUSH FINISH WALL APPLICATION. TO ATTACH GRAB BAR, DRILL #2 (.221 DIAMETER) HOLES THRU WALLBOARD AND ANCHOR PLATE. ATTACH WITH 14-20 x 114" PLATED PHILLIPS OVAL HEAD ROLLOCK TAPPING SCREWS.

Block Wall Mounting Kits



□ 899-016

(CONCEALED OR EXPOSED)

FRONT ANCHOR PLATE

(Material A)



MATERIAL REQUIRED

- A) FRONT ANCHOR PLATE 3" x 3" x 1/8" COLD ROLLED STEEL - CENTER SLOT PUNCHED AND 2 FASTENER HOLES PRE-PUNCHED.*
- B) 2 1/4-20 x 11/4" PLATED PHILLIPS FLAT HEAD SELF TAPPING SCREWS.*
- C) 1 3/8-16 STEEL ZINC-PLATED TIE ROD WITH NUT.*
- BACK ANCHOR PLATE 3" x 3" x 3 /16" COLD ROLLED STEEL - TAPPED FOR AND INCLUDING %-16 STUD AND NUT.*
- E) FINISHED WALL THICKNESS (TO BE FURNISHED IF
- MASONRY WALL (THICKNESS TO BE FURNISHED).
- INCLUDED WITH MOUNTING KIT 899-016.

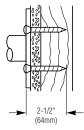


Exposed Mounting Kits

Stud walls with wood supports

899-020

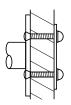
MATERIAL INCLUDED 2 – #14 x 2½" STAINLESS STEEL PHILLIPS OVAL HEAD SHEET METAL SCREWS



Partition walls □ 899-021

MATERIAL INCLUDED
A) 2 – ¼-20 x 1¾"
STAINLESS STEEL
PHILLIPS OVAL HEAD
MACHINE SCREWS

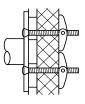




Panel walls

899-022

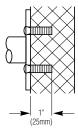
MATERIAL INCLUDED
A) 2 – ¼-20 x 3"
STAINLESS STEEL
PHILLIPS OVAL HEAD
MACHINE SCREWS
B) 2 TOGGLE NUTS



Masonry walls

899-023

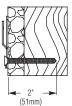
MATERIAL INCLUDED
A) 2 – 14-20 x 1"
STAINLESS STEEL
PHILLIPS OVAL HEAD
MACHINE SCREWS
B) 2 – 14-20 LEAD
ANCHORS



Stud walls

899-026

(CONCEALED OR EXPOSED)
MATERIAL INCLUDED
4 - #10 x 2"
ZINC PLATED
FLAT HEAD
WOOD SCREW
NOTE: FOR MIRROR MOUNTING
ONLY.
(1) PER H-HANGER



Stud walls **□ 899-027**

(CONCEALED OR EXPOSED)

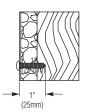
MATERIAL INCLUDED

4 – #10 x 1"

ZINC PLATED

PAN HEAD

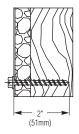
WOOD SCREW



Stud walls

899-028

(EXPOSED MOUNTING)
7 – SLOTTED HEX WASHER HEAD
1/4" x 2" LONG
18-8 STAINLESS STEEL
SHEET METAL



Stud walls

899-029

(EXPOSED MOUNTING)

10 — SLOTTED HEX WASHER HEAD

14" x 2" LONG

18-8 STAINLESS STEEL

SHEET METAL

