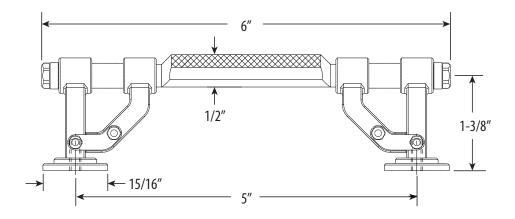
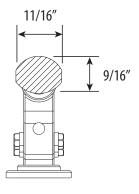


### **INDUSTRIAL 5" HANDLE PULL**

### HIP-0500

- Break to length screws
- Fits materials from 1/2" to 1-1/2" thick





**END VIEW** 

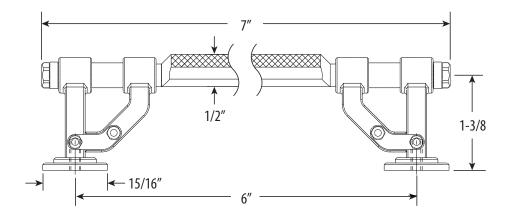
DIMENSIONS MAY VARY AND ARE SUBJECT TO CHANGE. NO RESPONSIBILITY IS ASSUMED FOR USE OF SUPERCEDED OR VOIDED DATA

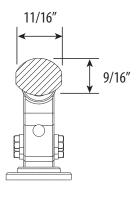


### **INDUSTRIAL 6" HANDLE PULL**

# HIP-0600

- Break to length screws
- Fits materials from 1/2" to 1-1/2" thick





**END VIEW** 

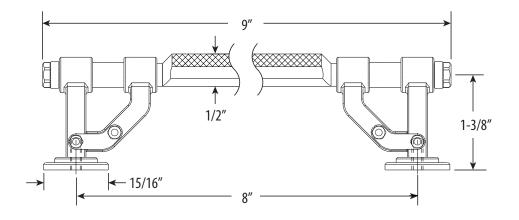
DIMENSIONS MAY VARY AND ARE SUBJECT TO CHANGE. NO RESPONSIBILITY IS ASSUMED FOR USE OF SUPERCEDED OR VOIDED DATA

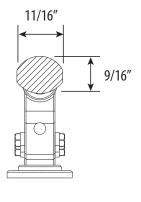


### **INDUSTRIAL 8" HANDLE PULL**

## HIP-0800

- Break to length screws
- Fits materials from 1/2" to 1-1/2" thick





**END VIEW** 

DIMENSIONS MAY VARY AND ARE SUBJECT TO CHANGE. NO RESPONSIBILITY IS ASSUMED FOR USE OF SUPERCEDED OR VOIDED DATA