

INSTALLATION GUIDE

deck mount tub filler squ















OPERATING SPECIFICATIONS

deck mount tub filler squ



FEATURES

Deck mount tub filler

OPERATING PRESSURE

Minimum: 15 psi Maximum: 75 psi

Above 90psi it may be necessary to install a pressure reducer

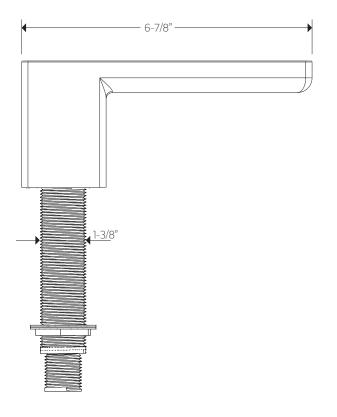
FLOW RATE

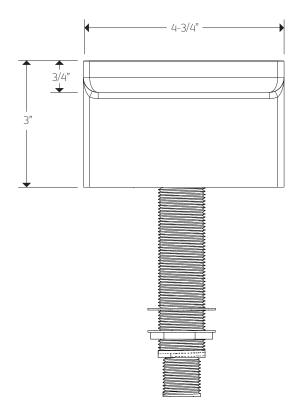
12.0 USGPM

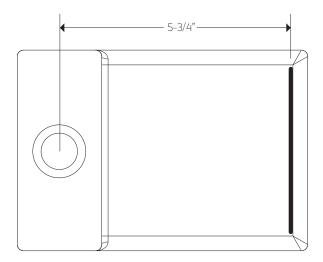


PRODUCT DIMENSIONS

deck mount tub filler squ



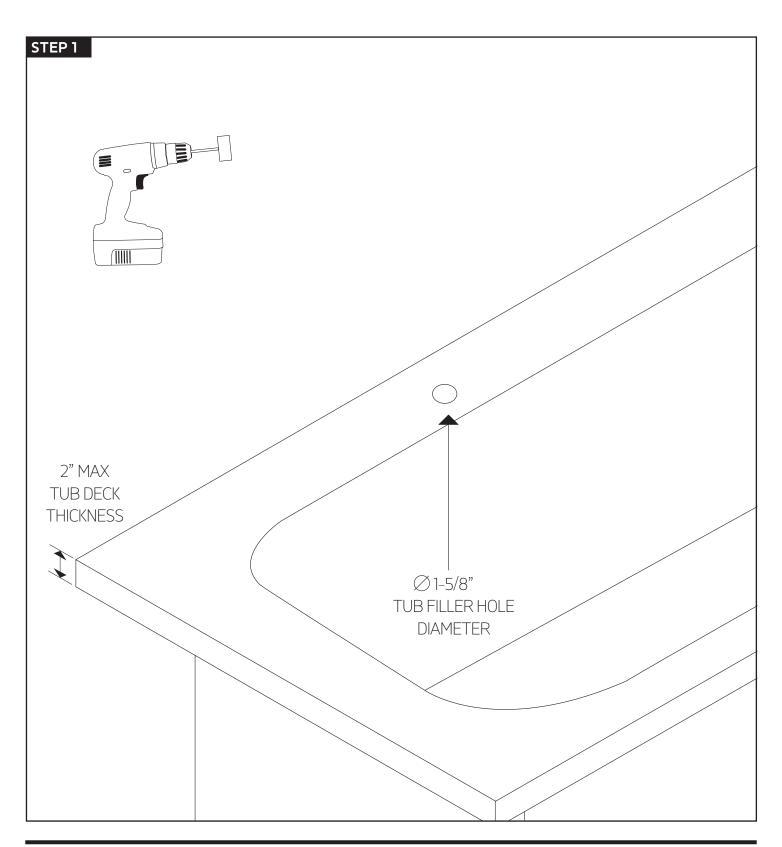




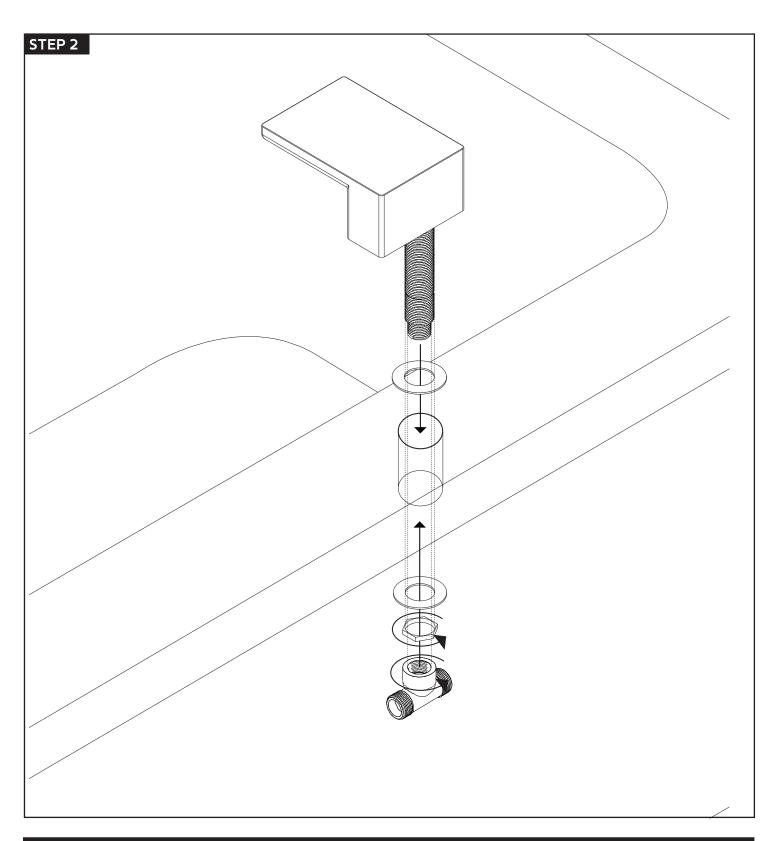
artos®

F402-2

deck mount tub filler squ



INSTALLATION STEPS

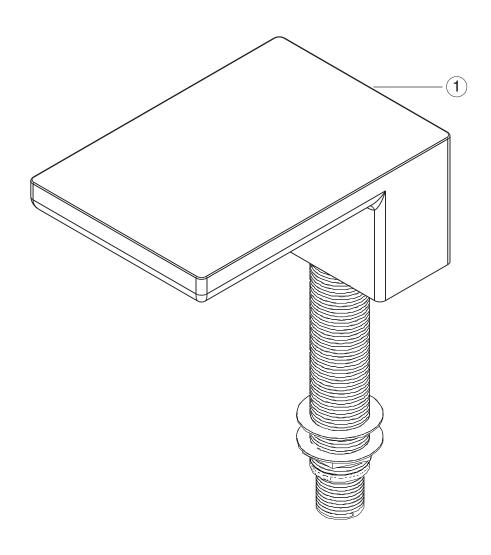


WESTOVER, INC 13305 B STREET OMAHA, NEBRASKA 68144 WWW.ARTOS.US.COM T:877.927.8679



PARTS BREAKDOWN

deck mount tub filler squ



1 TUB FILLER BODY F402-2 XP1



CARE & MAINTENANCE

deck mount tub filler squ

For best results, keep the following in mind to retain the high quality finish of your artos faucets:

- •Use a soft, dampened sponge or cloth. On no account should you use an abrasive material such as a brush, scouring pad or steel wool to clean surfaces.
- Test your cleaning agent solution on an inconspicuous area before applying to the entire faucet.
- Wipe surfaces clean and rinse completely with water immediately after applying cleaning agent.
- An ideal cleaning technique is to rinse faucet thoroughly and blot dry any water from the surface after each use.

LIMITED LIFETIME WARRANTY

argantle G faucets are guaranteed for life against leaks and finishing defects for as long as the original purchaser owns it.

Damage caused by accident, misuse, abuse, improper installation, improper cleaning or alteration will void the warranty. This warranty does not cover replacement parts where damage is caused by normal wear and tear. Westover, Inc is not responsible for labor charges, installation or other incidental or consequential costs. Proof of purchase must be provided with all claims.

Please register this product online at WWW.ARTOS.US.COM

ITEM NO. **F402-2** SERIAL NO.