

F7802-V0|

INSTALLATION GUIDE





## OPERATING SPECIFICATIONS

Floor Mount Tub Filler Valve



#### **FEATURES**

Built in level indicator
Easy level adjustment
Allows rough in to be installed at any orientation to
suit supply pipe direction

#### **OPERATING PRESSURE**

Minimum: 15 psi Maximum: 75 psi Above 90psi it may be necessary to install a pressure reducer

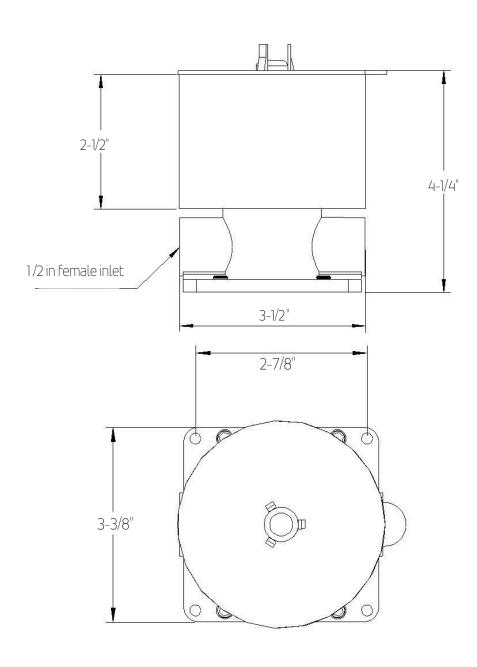
#### **OPERATING TEMPATURE**

Maximum: 176°

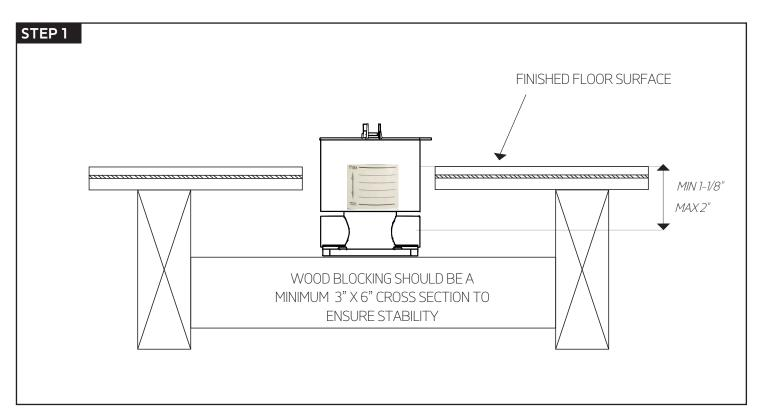
#### **APPROVALS**

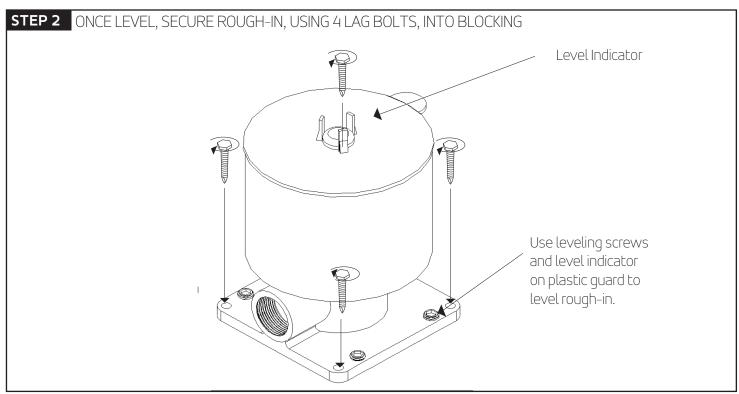




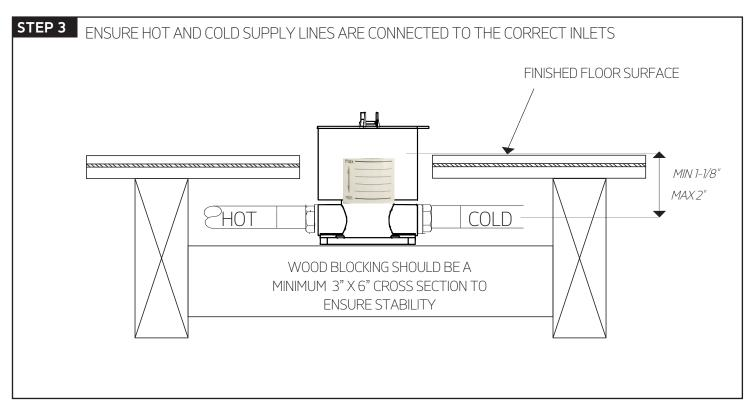


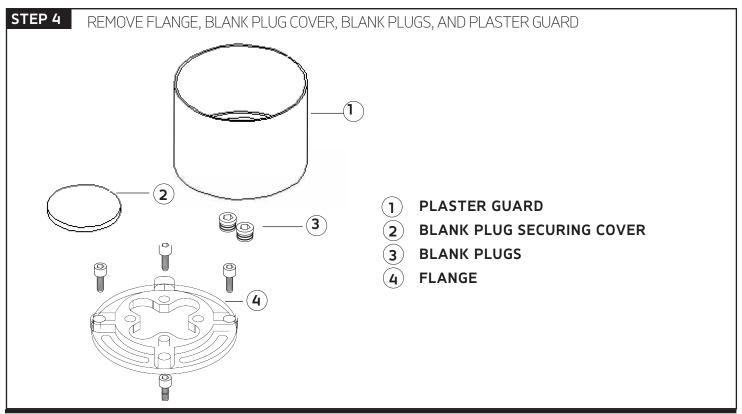






## INSTALLATION STEPS





WESTOVER, INC

13305 B STREET OMAHA, NEBRASKA 68144

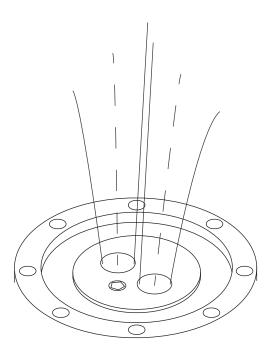
WWW.ARTOS.US.COM

T:877.927.8679



Floor Mount Tub Filler Valve

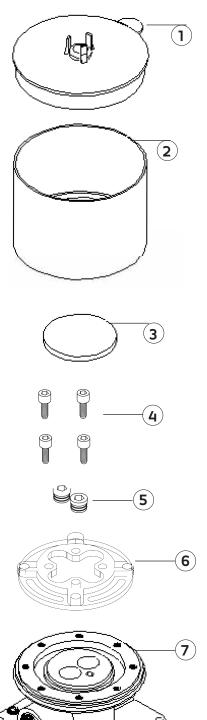
## STEP 5



- 1. FLUSH TO CLEAR DEBRIS.
- 2. REPLACE PLASTER GUARD, BLANK PLUGS, BLANK PLUG COVER AND FLANGE
- 3. CHECK CONNECTIONS FOR WATER TIGHTNESS



## PARTS BREAKDOWN



- 1 PLASTER GUARD COVER
- 2 PLASTER GUARD
- 3 BLANK PLUG SECURING COVER
- (4) M6x12 FLANGE SECURING SCREWS
- **5** BLANK PLUGS
- 6 FLANGE
- (7) ROUGH BODY



CARE & MAINTENANCE

Floor Mount Tub Filler Valve

For best results, keep the following in mind to retain the high quality finish of your artos faucets:

- •Use a soft, dampened sponge or cloth. On no account should you use an abrasive material such as a brush, scouring pad or steel wool to clean surfaces.
- Test your cleaning agent solution on an inconspicuous area before applying to the entire product.
- Wipe surfaces clean and rinse completely with water immediately after applying cleaning agent.
- An ideal cleaning technique is to rinse faucet thoroughly and blot dry any water from the surface after each use.

#### LIMITED LIFETIME WARRANTY

argantle G facuets are guaranteed for life against leaks and finishing defects for as long as the original purchaser owns it.

Damage caused by accident, misuse, abuse, improper installation, improper cleaning or alteration will void the warranty. This warranty does not cover replacement parts where damage is caused by normal wear and tear. Westover, Inc is not responsible for labor charges, installation or other incidental or consequential costs. Proof of purchase must be provided with all claims.

Please register this product online at WWW.ARTOS.US.COM

ITEM NO. **F7802-VO** SERIAL NO.