# **BP/MU MULTIPOINT TRIM**

# **ANSI/BHMA Grade 1**



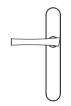
# **SPECIFICATIONS**

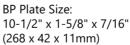
Stainless Steel Levers and Escutcheons		
For swing door multipoint locking system		
1-3/4" with lockcase in the center of the door		
Available on request		
3-5/8" (92mm)		
8 x 8mm Square		
Plate with square corners Radius corners available on request		
Schlage C Keyway 5-pin Cylinder, 2 keys included. Keying service available		
Weather seal gasket for outside trim		

# **FEATURES**

- Bi-direction spring provides lever support.
- Multiple fixing distance for thru-bolts on same plate to fit most manufacturers' door prep, and concealed fixing for a beautiful installation.
- Schlage C Keyway for both American or Euro Profile Cylinder.
- Weather seal gasket for outside trim.

# **ESCUTCHEON PLATES**







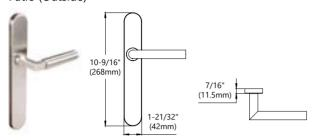
MU Plate Size: 10-1/2" x 1-5/8" x 7/16" (268 x 42 x 11mm)

Description	Part Number	Standard Finish
MU Trim available with either high or low lever	MU	32D Satin Stainless Steel 32 Bright Stainless Steel SP Split Finish 10B Oil Rubbed Bronze PVD4 Satin Brass 19G Graphite Black
BP Trim available with either high or lower	ВР	32D Satin Stainless Steel 32 Bright Stainless Steel SP Split Finish 10B Oil Rubbed Bronze

# BP/MU ESCUTCHEON PLATES

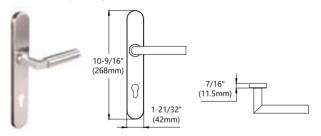
# **BP Plate**

Passage (Outside and Inside) Patio (Outside)



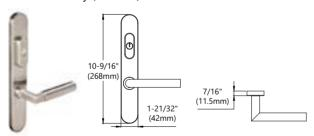
# **BP Plate**

Euro Entry (Outside and Inside) Euro Patio (inside)



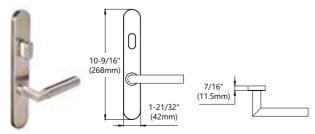
### **BP Plate**

American Entry (Outside)



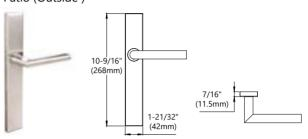
# **BP Plate**

American Patio (Inside) American Entry (Inside)



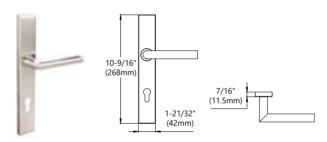
# **MU Plate**

Passage (Outside and Inside) Patio (Outside )



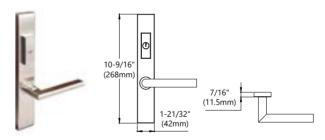
# **MU Plate**

Euro Entry (Outside and Inside) Euro Patio (inside)



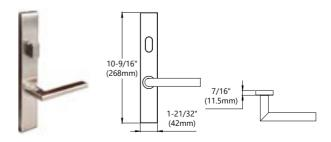
### **MU Plate**

American Entry (Outside)



# **MU Plate**

American Patio (Inside) American Entry (Inside)



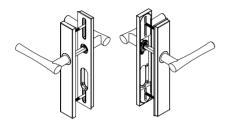
# **BP/MU MULTIPOINT TRIM**

# **Function**

### **MA10:**

Passage Function

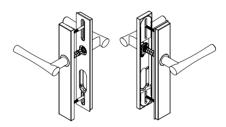
Both outside and inside levers are active. No deadlock.



### MA20:

Half Passage, Half Dummy.

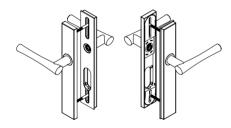
Outside lever is inactive. Inside lever is active.



### MADP:

Full Dummy

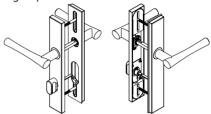
Both outside and inside levers are inactive.



### MA15:

Patio Function for Locks using Tailpiece Hub

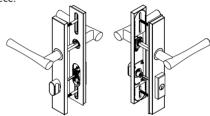
Both outside and inside levers are active. Inside thumbturn locks deadbolt using tailpiece.



### MA55:

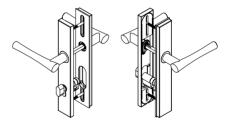
Entry Function for Locks using American Cylinder.

Both outside and inside levers are active. Key from outside and thumbturn on inside locks the deadbolt, using American cylinder with tailpiece.



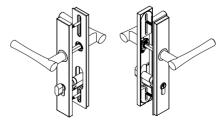
# MA25:

Patio Function for Locks using Euro-profile Cylinder Both outside and inside levers are active. Inside thumbturn locks deadbolt using Euro cylinders with cam.



### MA35:

Entry Function for Locks using Euro-profile Cylinder Both outside and inside levers are active. Key from outside and thumbturn on inside locks the deadbolt, using Euro cylinders with cam.



# BP/MU LEVER DESIGNS AND FINISHES



**101 Cologne** (32, 32D)



**103 Oslo** (32, 32D)



**104 Brussels** (32, 32D)



**105 Frankfurt** (32, 32D, 10B, 19G)



**106 Copenhagen** (32, 32D, 10B)



**107 Stockholm** (32, 32D)



**108 Vienna** (PVD4, SP\*)



**210 Air-Stream** (32, 32D, 10B)



**211 Breeze** (32, 32D, 10B)



**213 Cabernet** (32, 32D)



**214 Champagne** (32, 32D, 10B)



**221 Aurora** (32, 32D, SP\*, 10B, 19G)



**223 Phoenix** (32D, SP\*)



**225 Waterfall** (32, 32D)



**226 Summer** (32, 32D)



**227 Stratus** (32, 32D)



**243 Sunrise** (32, 32D, 10B, 19G, PVD4)



**251 Sequoia** (32, 32D, SP\*)



**276 Plaza** (32, 32D, 19G, PVD4)



**300 Napa** (32, 32D, 19G)

# BP/MU LEVER DESIGNS AND FINISHES



<sup>\*</sup> PVD4 finish available in MU only in the 108, 243, and 276 lever designs 19G finish available in MU only in the 105, 221, 243, 276, 300, 318, 319, 320 and 345 lever designs

# Lever Designs with "Return To Door" (RTD)\*

\*Compliant with California Fire Code



<sup>\*</sup>SP is a two-tone stainless steel finish: satin (32D) finish on lever grip, polished (32) finish on lever neck and roses