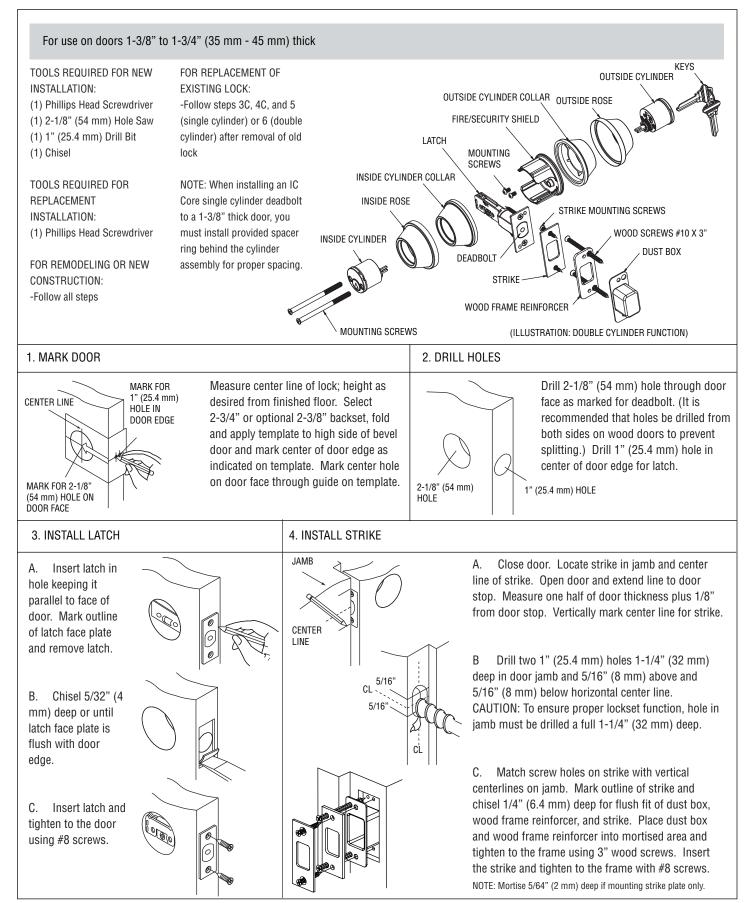


I-LS00764



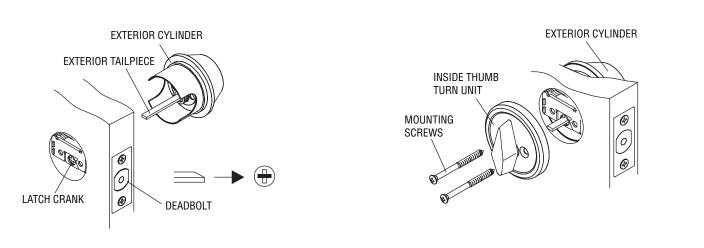


## 3200 Series ANSI Grade 2 Deadbolt Installation Instructions Meets ANSI 156.5 I-LS00764

## 5. INSTALL SINGLE CYLINDER (SKIP TO STEP 6 IF USING DOUBLE CYLINDER)

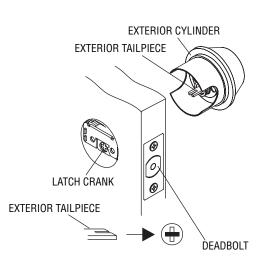
A. Retract deadbolt to unlock position. Insert exterior tail piece horizontally through latch crank.

B. Press exterior cylinder flush against door. Install inside thumb turn unit and tighten mounting screws.



## 6. INSTALL DOUBLE CYLINDER

A. Retract deadbolt to unlock position. Insert exterior tail piece horizontally through latch crank.



B. Press exterior cylinder flush against door. Install interior tail piece vertically through latch crank. Press interior cylinder flush against door and tighten mounting screws.

