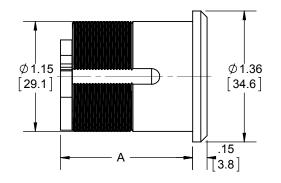
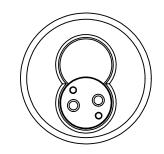
NOTE:

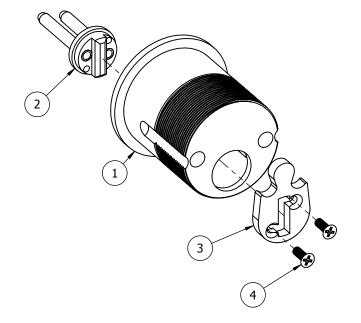
1. 7-PIN CYLINDERS CAN WORK WITH BOTH 7-PIN CORES & 6-PIN CORES WITH SPACER

REV.	DESCRIPTION	ECO NO.	DATE
-	CREATED FOR CUSTOMER	-	12/16/2015









Λ.	SFIC		
Α	6-PIN	7-PIN	
1-1/4"	•		
1-3/8"	•	•	
1-1/2"	•	•	
1-5/8"	•	•	

ITEM NO.	FILE NAME	DESCRIPTION	QTY.
1	S-LS00002	MORTISE CYLINDER BODY, 1-3/8"	1
2	2 S-CK00049 FORK ASSY, IC CORE MORTISE		1
3	S-CK00026	S-CK00026 MORTISE LOCK CAM - SCHLAGE L CAM	
4	S-TA01119 #2-56 x 1/4" FHMS (FPHM)		2

12/15/2015

12/16/2015

	1
	T
	- 1
_	F
	(
HACCD	8 I
COMPANIES	T
ST. LOUIS, MISSOURI	ŀ

PROPRIETARY & CONFIDENTIAL

THE INFORMATION CONTAINED IN THIS DRAWING IS THE SOLE PROPERTY OF HAGER COMPANIES. ANY REPRODUCTION INPART OR AS A WHOLE WITHOUT THE WRITTEN PERMISSION OF HAGER COMPANIES IS PROHIBITED.

HAGER RESERVE THE RIGHT TO MAKE DESIGN CHANGES WITHOUT NOTIC CALL HAGER ENGINEERING A 1-800-325-9995 FOR THE LATEST REVISION DATE OF TEMPLATE.

ER RESERVES		DRAWN	KJW	12/15/2015
RIGHT TO E DESIGN		ENG. APPR.	MAM	12/16/2015
NGES IOUT NOTICE.	Material <not specified=""></not>	Q.A.		
L HAGER INEERING AT 0-325-9995 THE LATEST	FINISH -	TOLERANCES: FRACTIONAL: ±0.015" ANGULAR: MACH: ± 1° BEND: ±1		
SION DATE EMPLATE.	DO NOT SCALE DRAWING	TWO PLACE DECIMAL: ±0.01" THREE PLACE DECIMAL: ±0.004"		

3902-1 MORTISE CYLINDER ASSY, SFIC

DWG. NO. S-LS02048		REV.		
SCAL	E:1:1	WEIGHT: 0.29	SHEET	1 OF 1