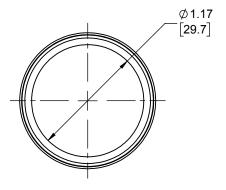
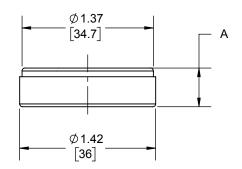
NOTE:


1. LENGTH "A" GIVES SPRING TENSION TO THE CYLINDER FROM 13/32" [10.7] DOWN TO 11/32" [8.7]

REV.	DESCRIPTION	ECO NO.	DATE
1	CREATED FOR WEB	-	11/7/2017











	HAGER RESERVES THE RIGHT TO MAKE DESIGN	
	CHANGES WITHOUT NOTICE. CALL HAGER	
١	ENGINEERING AT 1-800-325-9995 FOR THE LATEST	
).	REVISION DATE OF TEMPLATE.	

RVES		DRAWN	KJW	11/7/2017
) N		ENG. APPR.	MAM	11/7/2017
TICE.	MATERIAL Material <not specified=""></not>	Q.A.		
95 ST	FINISH -	TOLERANCES: FRACTIONAL: ±0.015" ANGULAR: MACH:± 1° BEND:±1° TWO PLACE DECIMAL: ±0.01" THREE PLACE DECIMAL: ±0.004"		
TE	DO NOT SCALE DRAWING			

3928	
FLAT CYLINDER COLLAR	

	SIZE	DWG.	NO.		REV.
	Α		S-LS02234		-
SCAL		E:1:1	WEIGHT: 0.02	SHEET	1 OF 1