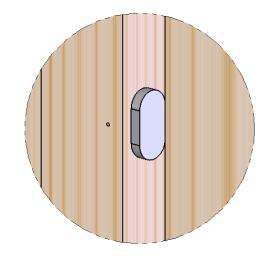
## NOTES:

- 1. ALLOW 1/16" [1.6] CLEARANCE BETWEEN DOOR AND STOP
- 2. ALLOW 1/8" [3.2] CLEARANCE BETWEEN DOOR AND STOP WHEN EQUIPPED WITH DOOR CLOSERS
- 3. AVOID GETTING PAINT OR VARNISH ON SILENCERS WHEN DOORS ARE BEING FINISHED

-		
[6.4]	3/4" [19.1]	HOLD IN PLACE WITH SMALL BRAD NAIL (NOT PROVIDED)



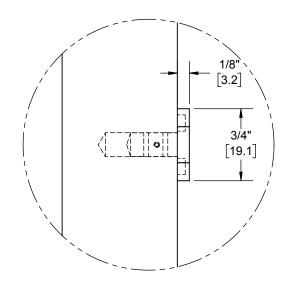
ECO NO.

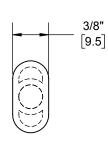
DATE

3/17/2016

**DESCRIPTION** 

CREATED PER CUSTOMER REQUEST





REV.

		PROPRIETARY & CONFIDENTIAL
		THE INFORMATION CONTAINED
		IN THIS DRAWING IS THE SOLE
ļ .		PROPERTY OF HAGER
		COMPANIES. ANY REPRODUCTION
ЦА	GER	INPART OR AS A WHOLE WITHOU
	CCR	THE WRITTEN PERMISSION OF
ST. LOUI	8. MISSOURI	HAGER COMPANIES IS PROHIBITE

CONFIDENTIAL
ON CONTAINED
G IS THE SOLE
AGER
NY REPRODUCTION
A WHOLE WITHOUT
ANIES IS PROHIBITED.
OF TEMPLATE.

	DRAWN	KJW	3/17/2016
	ENG. APPR.	-	-
MATERIAL Material <not specified=""></not>	Q.A.		
FINISH -	TOLERANCES: FRACTIONAL: ±0.015" ANGULAR: MACH: ± 1° BEND: ±1°		
	Material <not specified=""></not>	ENG. APPR.  MATERIAL Material <not specified="">  FINISH  G.A.  TOLERANC FRACTION</not>	ENG. APPR  MATERIAL Material <not specified="">  G.A.  TOLERANCES: FRACTIONAL: ±0.015"</not>

DO NOT SCALE DRAWING

TWO PLACE DECIMAL: ±0.01"

THREE PLACE DECIMAL: ±0.004"

SCALE:1:1

WEIGHT: 30.28

SIZE DWG. NO. REV. -

SHEET 1 OF 1

308D

WOOD DOOR SILENCER TEMPLATE