# ► 725ML Mortise Latch



For BEST style interchangeable core cylinders

# Mortise Mounted



**725ML** 725ML-DW-VH



725ML-DR-LH



725ML-DR-RH



725ML-DW-IH

Item	Function	Finish	Cyl. Length	Description
725ML-DR-RH	RH Door	26D, US26, US3, US4, 10B	1-1/16"	Lock body - For small format IC
725ML3DR-RH	RH Door	26D	1-3/8"	
725ML-DR-LH	LH Door	26D, US26, US3, US4, 10B	1-1/16"	
725ML3DR-LH	LH Door	26D	1-3/8"	
725ML-DW-VH	VH Drawer	26D, US26, US3, US4, 10B	1-1/16"	
725ML3DW-VH	VH Drawer	26D	1-3/8"	
725ML-DW-IH	IH Drawer	26D, US26, US3, US4, 10B	1-1/16"	
725ML3DW-IH	IH Drawer	26D	1-3/8"	
Below locks are with Reverse Latch for "in-swinging" doors				
725ML-DWRVH	VH Drawer	26D, US26, US3, US4, 10B	1-1/16"	Lock body - For small format IC
725ML3DWRVH	VH Drawer	26D	1-3/8"	
725ML-DWRIH	IH Drawer	26D, US26, US3, US4, 10B	1-1/16"	

## **SPECIFICATIONS**

Retrofits: Best 5L7ML **Mounting:** Mortise

ANSI/BHMA: Passed ANSI/BHMA A156.11 Grade 1

performance requirements

Material: Zinc die cast cylinder housing, steel back

plate and steel case

Cylinder length: 1-1/16" or 1-3/8"

Barrel diameter: 1-1/8'

Reverse latch: Available for DW-VH or DW-IH functions (use reverse latch for in-

swinging door applications)

Finish: US26, 26D, US3, US4 or 10B (1-3/8" barrel length locks available in 26D finish only)

Packaged: Packed 10 per box

## **KEYING INFORMATION**

Cores: Not included.

Accepts: Best, Arrow, Falcon, KSP, Schlage SFIC or equivalent small format interchangeable cores Compatible electronic cylinders: Medeco Nexgen

XT or VIDEX CyberLock SFIC cylinders

#### **INCLUDED ACCESSORIES**

725-1 spacer to fit 6 or 7 pin cores 725-SP-ML slotted lipped strike 725-PA plastic thumbturn

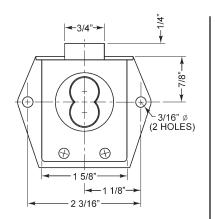
#### **OPTIONAL ACCESSORIES**

See the accessories section of this catalog for a complete list.

Spacers: WP725 (1/8" thick), WP726 (1/4" thick)

Strikes: 725-SP Series

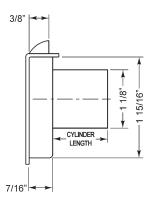
SFIC cores: 206/207 Series (page 60)



**IH Drawer** 

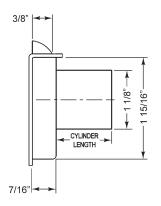
26D

725ML Dimensions are the same for all handings.



1-3/8"

725ML Mortise Latch Standard configuration



725ML-DWR

Mortise Latch with "Reverse Latch" option for "in-swinging" doors



725ML3DWRIH