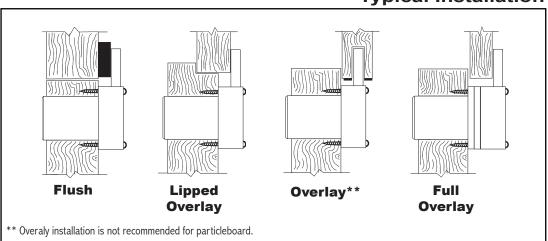
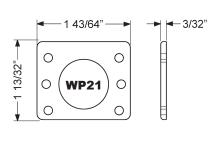
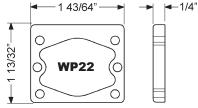
Installation Instructions

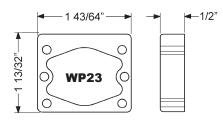
100M

Typical Installation

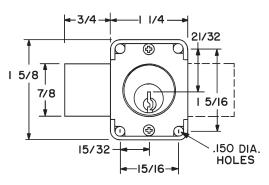


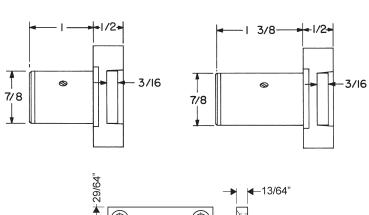


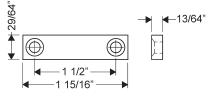




Note: Use of spacers and strikes depends on application and material thickness.







56-1 - bar strike

Title Installation instructions for 100M series cabinet door lock				
Series	Barrel Length	Bolt type	Mounting	Revision Date
100M	7/8" or 1-3/8"	Deadbolt	Surface	11/2013

