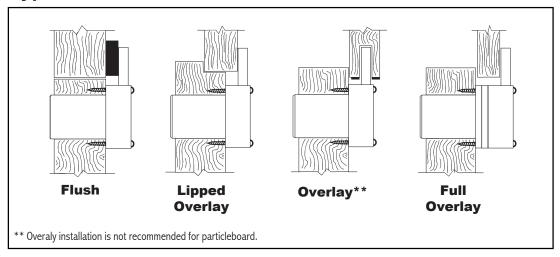
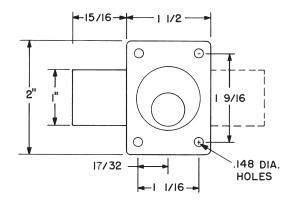
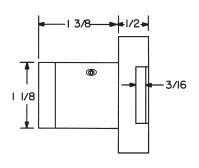
Installation Instructions

754

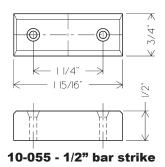
Typical Installation

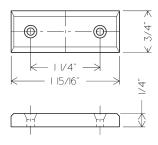


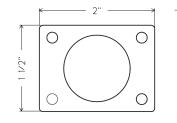




Use of spacers and strikes depends on application and material thickness.







10-054 - 1/4" bar strike

10-350 - 1/8" spacer

Title Installation instructions for 754 series cabinet door lock				
Series	Barrel Length 1-3/8"	Bolt type	Mounting	Revision Date
754	1-3/8"	Deadbolt	Surface	06/2005

