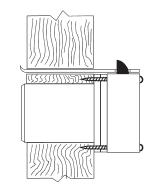
## Installation Instructions

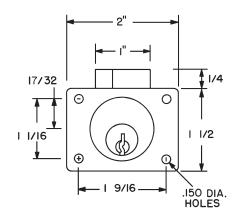


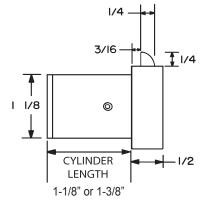
**Note:** Line up center mark on latch with center mark on strike for correct strike placement.

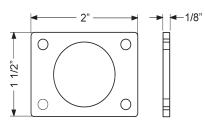




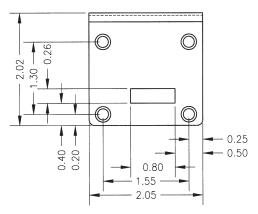
Note: Strike must be lined up so that dead lock portion of latch is depressed when drawer is closed.



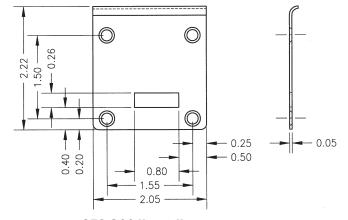




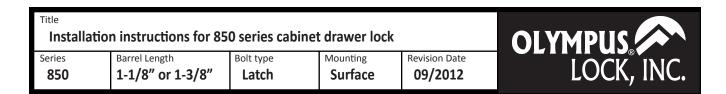
## **10-350 - 1/8" spacer Note:** Use of spacers and strikes depends on application and material thickness.



**850-210 lip strike** for use with 1-1/8" barrel length locks



**850-211 lip strike** for use with 1-3/8" barrel length locks



0.05