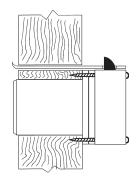
Installation Instructions

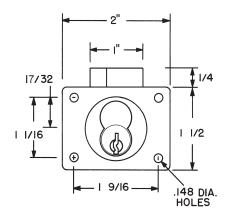
950

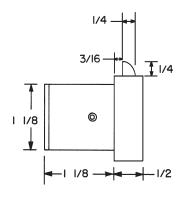
Note: Line up center mark on latch with center mark on strike for correct strike placement.

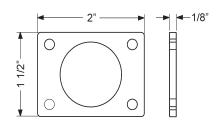




Note: Strike must be lined up so that dead lock portion of latch is depressed when drawer is closed.

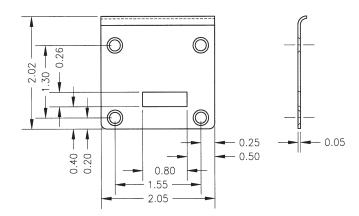






10-350 - 1/8" spacer

Note: Use of spacers and strikes depends on application and material thickness.



850-210 lip strike

for use with 1-1/8" barrel length locks

Installation instructions for 950 series cabinet drawer lock				
Series	Barrel Length	Bolt type	Mounting	Revision Date
950	1-1/8"	Deadlatch	Surface	09/2012

