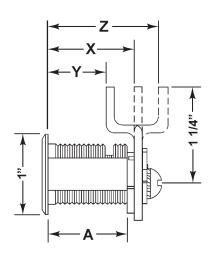
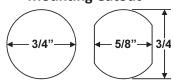
DCN Series

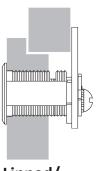
Cam Lock Dimensions

	For Mat. Thickness	Straight Cam (X)	Inbent Cam (Y)	Outbent Cam (Z)	Cylinder Length (A)
DCN1	3/4"	1-1/16"	3/4"	1-3/8"	1"
DCN2	7/8"	1-3/16"	7/8"	1-1/2"	1-1/8"
DCN3	1-1/8"	1-7/16"	1-1/8"	1-3/4"	1-3/8"
DCN4	1-1/2"	1-13/16"	1-1/2"	2-1/8"	1-3/4"

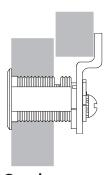


Mounting Cutout

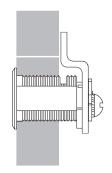




Lipped/ Overlay



Overlay



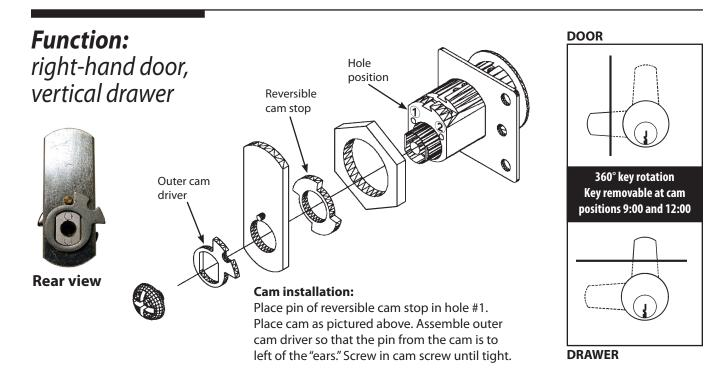
F	u	S	h

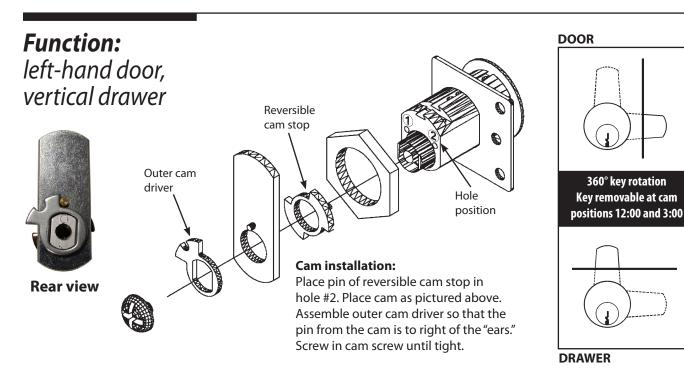
Title Installation instructions for DCN series cam lock									
Series	Barrel Length	Bolt type	Mounting	Revision Date					
DCN	See Chart	Cam Lock	Surface	11/2012					

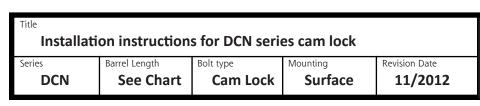


DCN

All below configurations can be used with straight cam or offset cam (in either the inbent or outbent position).









DCN

All below configurations can be used with straight cam or offset cam (in either the inbent or outbent position).

