Installation Instructions

DCR Series

DCR3

DCR4

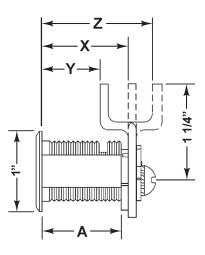
1-1/8"

1-1/2"

Cam Lock Dimensions							
		For Mat. Thickness	Straight Cam (X)	Inbent Cam (Y)	Outbent Cam (Z)	Cylinder Length (A)	
	DCR1	3/4"	1-1/16"	3/4"	1-3/8"	1"	
	DCR2	7/8"	1-3/16"	7/8"	1-1/2"	1-1/8"	

1-7/16"

1-13/16"



Mounting Cutout

1-1/8"

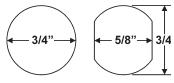
1-1/2"

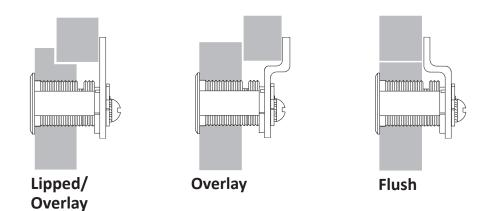
1-3/4"

2-1/8"

1-3/8"

1-3/4"



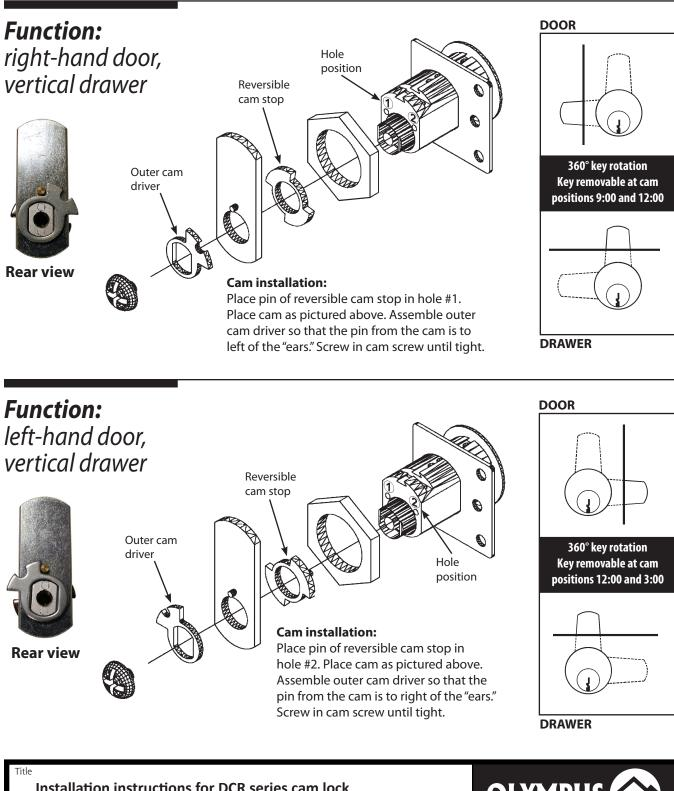


Title Installati	on instruction	OLYMPUS			
Series	Barrel Length	Bolt type	Mounting	Revision Date	
DCR	See Chart	Cam Lock	Surface	11/2012	LOCK, INC.

Page 1

Installation Instructions

DCR All below configurations can be used with straight cam or offset cam (in either the inbent or outbent position).

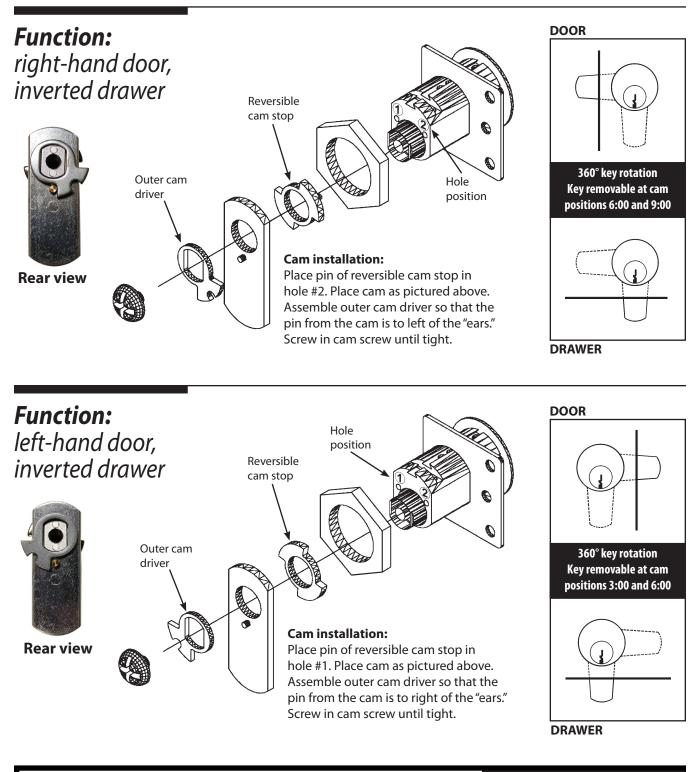


Installati	OLYMPU				
Series	Barrel Length	Bolt type	Mounting	Revision Date	
DCR	See Chart	Cam Lock	Surface	11/2012	

Installation Instructions

Page 3

DCR All below configurations can be used with straight cam or offset cam (in either the inbent or outbent position).



Title Installati	on instruction	OLYMPUS			
Series	Barrel Length	Bolt type	Mounting	Revision Date	
DCR	See Chart	Cam Lock	Surface	11/2012	LOCK, INC.