500B | 600B

R Series: Weather Resistant Deadbolt Door & Drawer Cabinet Locks

SPECIFICATIONS

Weather resistant: Includes special weather resistant components

Keying: Can be keyed together with other N Series locks Rekeyable: Easily rekeyable via set screw cylinder release mechanism

Standard function: Key removable in locked or unlocked position. Standard function locks are non-handed.

Key-retaining: Key removable in locked position only. Specify handing (KL/KR for doors or KI/KV for drawers) when ordering.

Long bolt: Extends bolt 3/4" on both ends. Specify -LB

option when ordering.

US Patent Nos: 4,899,563; 4,920,774

Body: Zinc die cast

Cylinder: Solid brass, pin tumbler Cylinder length: 15/16" or 1-3/8"

Barrel diameter: 7/8" Finish: 26D, US4 or 10B Packaged: Packed 10 per box

KEYING INFORMATION

Keyway: R Series (equivalent to CCL R1 system)

Keys: Includes 2 keys per lock Stock keying: KD/KA - 5 pin standard Stock KA#: 4T21579, 4T37526

Masterkeyed: 5 pin standard, 6 pin available

Grand masterkeyed: Available
Keyblank 5-pin: KBR-5-NP
(equivalent to CO106, 1003A)
Keyblank 5-pin copper plated: KBR-5B
(use with M Series MRI locks)
Keyblank 6-pin KBB-6-NB

Keyblank 6-pin: KBR-6-NP (equivalent to L1003A)

INCLUDED ACCESSORIES

500B: 2 keys, 56-1 bar strike, and lock mounting screws **600B**: 2 keys, 12-3 angle strike, and lock mounting screws

OPTIONAL ACCESSORIES

Spacers: WP20 (3/16" thick), WP21 (3/32" thick), WP22

(1/4" thick), WP23 (1/2" thick)

Strikes: 07S, 12-1, 12-2, 12-3, 12-5, 12-4, 56-1

Trim collars: TR1256

Through-bolt hardware: ETS2 through-bolt plate, ETS2-

PL trim pull and ETST2 template

Extended (long) bolt: 15-1-35 (for use with 500B or

600B) Specify -LB option



500B

Function: Cabinet door lock ANSI/BHMA No. E07121 Barrel length: 15/16" or 1-3/8"

Extended bolt: Extends overall bolt length by 1-1/2". Specify -LB option at time of order.





With long-bolt option



600B

Function: Drawer lock ANSI/BHMA No. E07041 Barrel length: 15/16" or 1-3/8"

Extended bolt: Specify -LB option at time of

order.





With long-bolt option

AVAILABLE FINISHES





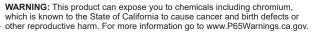


US26D U

US4

US10B







500B | 600B

R Series: Deadbolt Door & **Drawer Cabinet Locks**

OPTIONAL ACCESSORIES - See our website for a complete list of optional components.

Internal plastic spacers

- WP20 3/16" thick plastic spacer
- WP21 3/32" thick plastic spacer
- WP22 1/4" thick plastic spacer
- WP23 1/2" thick plastic spacer

Strikes

075, 12-1, 12-2, 12-3, 12-4, 12-5, 56-1

Trim Ring

TR1256 trim ring

Extended bolt

15-1-35 (see below for installed dimensions)



Through-bolt plate

External metal 1/8" or 1/4" through-bolt plate allows for an attractive flush mounting of the cabinet lock face. Available in US3 or US26D finish.

- ETS2-125 through-bolt plate, 1/8" thick
- ETS2-250 through-bolt plate, 1/4" thick

Through-bolt plate template

Allows for proper mounting hole placement of throughbolt plate. Can be used as a 1/8" shim spacer. Available in US3 and US26D finish.

ETST2 through-bolt plate template

ETS2 ETST2 Through-bolt plate Through-bolt plate template

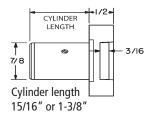
U.S. Patent No. D490,686

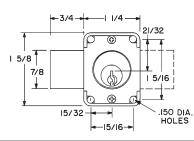
Through-bolt pull

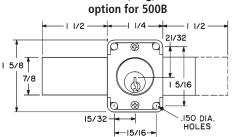
ETS2-PL

DIMENSIONS

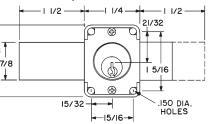
500B Cabinet Door Lock



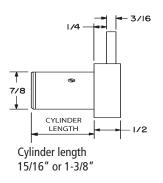


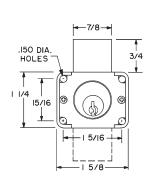


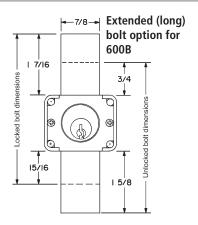
Extended (long) bolt



600B Drawer Lock







Key-Retaining Handing Chart KR KL right-hand left-hand 0 inverted-hand KV 👩 vertical-hand ΚI Handing information is only required for key-retaining function. Standard

function locks are non-handed.

