

Shower -

BIG RAIN Rain panel for installation in/under ceiling - polished stainless steel Article number: 41 401 979-85 0010



- 7-7/8" x 6-1/4 headshower, 99 jets
- 14-1/8" x 11" body shower, 142 jets
- 23-5/8" x 18-7/8" stainless steel cover plate
- 2x 1/2" flex lines
- 4x mounting pins
- Pre-assembled stainless steel casing
- Descaling system

Technical data:

- Max Flow rate for each rain function: 2.5 gpm
- minimum working pressure = 29 Psi •
- maximum working pressure = 58 Psi •
- Weight: 27 lbs

Technical data:

Plumbing:

•

- Water softening device recommended
 - For choosing the drainage, take into consideration the output of items in the
- shower, the specific demand needs to be assessed. Supply line (hot/cold): 2 x 3/4"٠
- Must be installed with three-way diverter 35 104 970-90 0010 (rough included)
- •
- Three-way diverter ensures that the product does not exceed the max. flow rate of 2.5 gpm at any setting. It does not permit the use of two functions simultaneously. Three-way diverter trim is sold separately



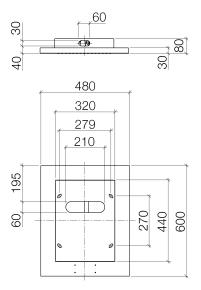
polished stainless steel

Discontinued items available through 30.06.2019



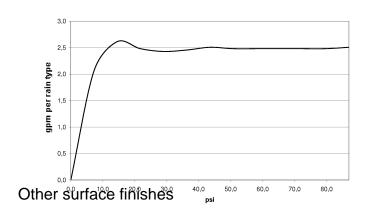
Shower -BIG RAIN Rain panel for installation in/under ceiling - polished stainless steel Article number: 41 401 979-85 0010

Dimensional drawing



All dimensions in mm / inch = mm x 0,0394

Flow rate chart



More custom finish options are available via special production (xTra Service). Please see our finish matrix for availability and pricing or contact a Dornbracht representative.



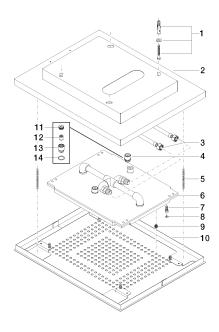
Shower -BIG RAIN Rain panel for installation in/under ceiling - polished stainless steel Article number: 41 401 979-85 0010

Recommended article





12 940 979-85 BIG RAIN Cover for connection pipes - polished stainless steel 12 940 979-86 BIG RAIN Cover for connection pipes - matte stainless steel



Spare parts list

Number	Item Number	Designation	Number of units
1	04 30 35 010 00 90	Mounting bracket -	4
2	04 17 09 001 00-85	Housing - polished stainless steel	1
3	12 502 970 90	Flexible supply line 1/2" x 1/2" x 15-3/4" -	2
4	04 24 03 027 01 90	Pipe -	2
5	04 21 50 004 01 90	Mounting bracket -	2
6	04 12 05 004 10 90	shower	1
7	09 30 30 155 90	Mounting bracket -	4
8	09 31 20 036 90	Plug for European drain	4
9	04 29 03 036 00 90	Application -	241
10	04 11 02 113 02-85	Cover - polished stainless steel	1
11	09 24 04 112 10 90	Conversion -	1
12	09 23 01 042 90	Application -	1
13	09 24 03 027 90	Nipple -	1
14	09 14 20 025 90	Washer -	1