Architectural Door Accessories

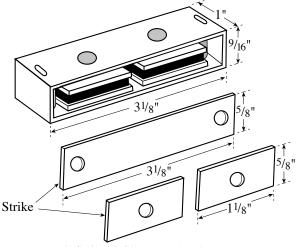
ASSA ABLOY

The global leader in door opening solutions

Rockwood 900/901 Magnetic Catches

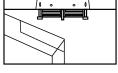
NOT TO SCALE

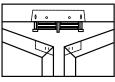
Model 900 Dual Double Magnetic Catch



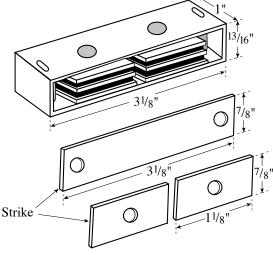
Full Strike 6.6 lbs. avg. load Single Small Strike 2 lbs. avg. load

\(\begin{align*} \text{\$\left(\text{\$\color{1}





Model 901 Dual Triple Magnetic Catch



Full Strike 10.4 lbs. avg. load Single Small Strike 3 lbs. avg. load

FASTENERS 900:

Body: two $^{\#}6$ x $1^{1}/_{4}$ " Truss Head Sheet Metal Screws Strike: two $^{\#}6$ x $^{1}/_{2}$ " Flat Head Sheet Metal Screws

FASTENERS 901:

Body: two $^{\#}6$ x $1^{1}/2^{"}$ Truss Head Sheet Metal Screws Strike: two $^{\#}6$ x $^{1}/2^{"}$ Flat Head Sheet Metal Screws

MATERIAL: Aluminum

Template T-900/901

Effective date: January 1, 2017 Supercedes: All Previous

NOTE: ASSA ABLOY reserves the right to make product changes and is not responsible for obsolete template errors. To ensure your template is current, please visit our website at www.rockwoodmfg.com or call us at 800-458-2424

300 Main Street
Rockwood, Pennsylvania 15557
P: 800.458.2424 | F: 800.922.9212
www.rockwoodmfg.com | orders.rockwood@assaabloy.com